

## **Electrofusion Tooling**

Catalogue 2020

Plasson's innovative products revolutionized the way of connecting polyethylene pipes in the 1960's. We started with fittings for agricultural irrigation and later developed solutions for urban water distribution.

Nowadays, water delivery systems in many of the world's great cities owe their excellence to Plasson's innovative research and development.

Plasson ensures superior designs and products, the widest range of fittings and adaptors and a genuine commitment to quality, delivery and service.

Plasson continues to strive for the future environment. By using Plasson products, you help us to invest in our vision of a world where clean, pure water will be everyone's birthright.

En los años sesenta Plasson revolucionó la forma de conectar tubos de polietileno. En el principio fueron conectores para uso agricola a partir de los cuales se desarrollaran, más tarde, productos para distribución de agua en sistemas municipales.

Hoy en día, algunas de las más grandes ciudades del mundo, deben la excelencia de sus sistemas de suministro de aguas a la investigación y desarrollo de Plasson.

Plasson no ha ahorrado esfuerzos para desarrollar, mediante excelente diseño, empleando los mejores materiales y con un total compromiso de calidad y servicio, la más amplia línea de conectores y adaptadores.

Nuestro compromiso con el medio ambiente es permanente. Comprando productos Plasson, usted está ayudándonos a seguir invirtiendo en nuestra visión de un mundo donde agua limpia y pura es un derecho natural de todos.



## Content

## Electrofusion Tooling - Herramientas Para Electrofusión

Pipe Preparation - Preparación de la tubería	8
What is PLASSON SMARTFUSE? - Que es PLASSON SMARTFUSE	10
Control Boxes - Controladores Electrofusión	13
Control Boxes Cont Características	14
Electrofusion Control Boxes & Accessories - Accesorios para controladores Electrofusión	16
Pipe Cutting - Cortadores de tuberías	17
Pipe Peeling - Rascadores de tuberías	18
Rerounding Tools - Redondeadores	20
Squeeze Off Tools - Prensas / Obturadores	21
Pipe Cleaning - Limpiadores de tubería	22
Pipe Clamping - Sujetadores	22
Specialized Installation Tooling For PLASSON Products - Sujetadores para la instalación	23
de productos PLASSON	
<b>Large Bore Saddles Installation Tools</b> - Sujetadores para la instalación de tomas	24
simples/bridadas de gran diámetro / Ramales PLASSON	
Tools for Drilling - Herramientas para perforación de tomas simples/bridadas de	26
gran diámetro / Ramales PLASSON	
Hot Tapping Tools - Herramientas para tomas en carga de grandes diámetros	26

## **PLASSON**®



#### PF-Schweißtechologie GmbH (PFS)

PLASSON'S range of electrofusion tooling is designed and manufactured by our joint venture partner, PFS. Founded in 1997 in Germany, PFS quickly developed into one of the world's leading manufacturers of plastic welding technologies for pipeline construction.

The product range includes a wide variety of electrofusion control units, butt fusion machines, extensive accessories and a complete portfolio of tools for the preparation of plastic pipes for welding.



#### **High Quality Products**

Thousands of customers around the globe rely on the high quality of PFS products.

Product development is conducted by employees with many years of experience, know-how, dedication and with a high capacity to innovate.

Close cooperation with end users of PFS products and systems provides real field feedback to allow refinement of products, even at component level, resulting in products robust enough to handle even the most difficult site conditions.





## **E**PLASSON®

Turn your PLASSON Control Box into the ultimate welding machine with our new Smartphone App.



## Available now

Features of the Free Upgrade

- ✓ Smartphone control of your box, with no mobile network coverage needed
- ✓ Improved quality control
  with guided welding process and
  photo capture of crucial steps
  (kept with the weld record)
- ✓ Data recording including physical location of each weld
- ✓ Ability to identify installer of each weld
- ✓ Ability to weld all fittings\*



Smarter plumbing with PLASSON.



\*Monomatic Control Boxes will be limited to emergency welds of other fittings

## **PLASSON**®

## Pipe Preparation | Preparación de la tubería

Pipe preparation is the basis of the ElectroFusion process.

The pipe preparation includes few simple yet important steps described below:

#### **Cutting of the pipe:**

The pipe ends must be cut square and even.

#### Various approved pipe cutting tools







1. Rotational pipe cutter

2. Pipe cutter

3. Rotational pipe cutter (S-type)

#### Marking and scraping:

In order to achieve a good weld the oxide layer of the pipe must first be removed.

Mechanical peeling tools are strongly preferred, as they achieve a consistent pipe surface preparation

#### Hand scraper


When using hand scrapers - perform long even scrapes starting from outside the marked areas to avoid "cratering" in the fusion zone of the fitting until all marks are removed.

#### Rotational scraper


One scraping pass is to be carried out in order to remove approx. 0.2 to 0.3 mm of the outer pipe surface. If the pipe diameter is still too large, additional scraping may be performed in order to facilitate insertion, as long as the average pipe diameter is kept above minimum.

This is the preferred peeling method as is will remove the pipe surface evenly.

#### Rotational Scraper / Hand scraper



1. Rotational scraper



2. Hand scraper



3. Do not touch the scraped area with bare hands after scraping and cleaning



#### **Pipe rounding:**

ElectroFusion fittings are designed to work on a round pipe.

Do not perform an ElectroFusion weld if the pipe does not meet the criteria defined below at the section where the EF fitting is to be welded.

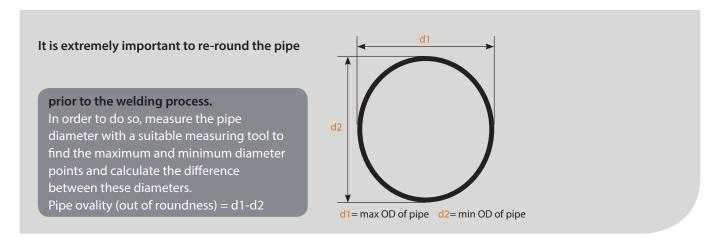
Use a pipe re-rounder if necessary to correct pipe ovality.

#### For pipe DN < 315

d1 - d2 < 1.5% DN or <3mm (whichever is the smallest value.)

#### For pipe DN ≥ 315

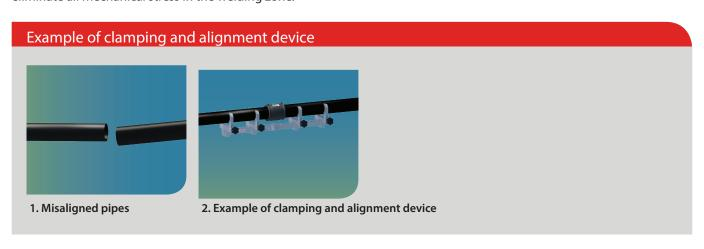
d1 – d2 < 1% DN or < 5mm (whichever is the smallest value.)



#### Clamping and alignment (fitting restraint):

Pipe movement during welding and cooling cycles might occur as well as sources of stress and strain that can be applied on the pipe/fitting assembly.

All ElectroFusion socket fittings (regardless of the manufacturer) must be clamped to the pipes in order to eliminate all mechanical stress in the welding zone.



#### What is PLASSON SMARTFUSE? | Que es PLASSON SMARTFUSE

The tools in this catalogue are designed for use with Polyethylene electrofusion fittings.

#### **Plasson SmartFuse (Automatic) Electrofusion Fittings**

#### PLASSON SmartFuse electrofusion fittings have the following features:

- Automatic Weld Time Recognition System avoids operator input errors
- Single Weld Time -10°C to +45°C means temperature compensation is not required, no need for operator judgment and possible errors
- PN 16 water/1000 kPa Gas systems meets the most demanding technical requirements
- PN 10 water/630 kPa Gas systems for PE pipes down to SDR 33
- Approvalmark International (API) licensed system for EF fittings No. 2018, AS/NZS 4129

#### **A Smoother Process**

By using PLASSON SmartFuse fittings and PF ElectroFusion Control Unit there is no need for special bar-code reading EF control boxes, or reference to temperature compensation tables, virtually eliminating the margin for error in this area, (provided the process is being carried out within a temperature range of -10° and +45°C.) however, if users wish to have a control box capable of welding PLASSON SmartFuse Fitting as well as manual or barcode fitting, PLASSON has a control box that can operate both – The Polymatic Plus.

#### A Single Weld Time

According to the latest Standards, all electrofusion fittings must be able to produce welds at a temperature range of between -10° and +45°C, resulting in a variety of designs available to the market.

The PLASSON SmartFuse Electrofusion system ensures that the energy supplied will weld fittings from a minimum -10° to +45°C at one standard single weld time.

Fittings are tested within this range and are supplied with Approvalmark International (API) Licence.

#### **No Temperature Compensation**

Other fittings being supplied to the Australasian market may meet ISO/EN standards but may require temperature compensation creating a more complex lengthier process that is more susceptible to human error. Where welding time is dependent on the ambient temperature, this requires a special bar-code reading EF control box to sense the temperature, read the fittings bar-code and adjust the weld time accordingly. Any additional work required relies on the legibility of the bar-code and as assumption that the point at which the temperature is read does not widely from the temperature at the pipe/fitting assembly.

Without a special bar-code reading EF control box, the weld operator will need to estimate the temperature at the joint site, read the temperature compensation tables correctly (if supplied and legible) and enter the new weld time into the box before the weld can proceed. This process relies on operator skill/judgment, is open to mistakes and may need a complex QC form to record the weld conditions used.



#### **ElectroFusion Control Unit**

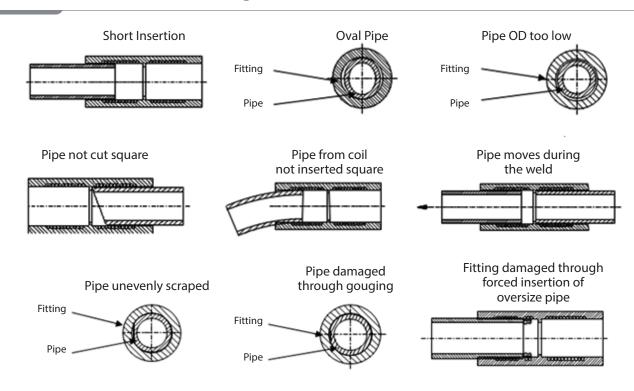
## PF control boxes dynamically monitor the weld process when used with PLASSON ElectoFusion fittings.

- Dynamic monitoring By continually monitoring the weld current, an ElectroFusion Control Unit will shut down if the current increases above the dynamic tolerance range, thereby avoiding the overheating and anti-oxidant depletion of PE materials which can adversely affect long-term weld integrity.
- Generator variability tolerance PF control boxes are tolerant to generator variability as they accept a large voltage range and frequency variation.
- Numerous servicing centres for PF welding equipment are available.

#### What can go wrong?

Without dynamic monitoring of a PLASSON Automatic Welding ElectroFusion Control Unit, faults may occur unnoticed during the weld process causing the fitting to fail once in general use. Common causes of this can be seen in the diagram below.

#### **Typical Electrofusion Welding Faults**



#### Please note:

PLASSON Automatic ElectroFusion Control Unit will not carry out this dynamic monitoring process on other manufacturers' fittings.

## **PLASSON**°

## **POLYCODE**

## New lighter and smaller SmartFuse control box

✓ Welds PLASSON fittings

✓ Light < 14kg</p>

✓ Compact (470 x 370 x 180mm)

✓ Bluetooth enabled for smartphones using PLASSON SmartFuse App

 Use App to automatically determine and record welding parameters

✓ 10 amp plug

✓ Tough weather-proof carry case





#### Control Boxes | Controladores Electrofusión

#### **Control Box Comparison Table**

Features	POLYCODE	Mononmatic Data	PF Polymatic Plus USB	PF PolyControl Plus V2.0
3M Lead	29143.0308S324			
5M Lead		29143.0307.000	29143.0307.303	29143.F0318V112
Fitting size	up to 160mm	up to 355mm	up to 800mm (sizes above 355mm require cooling between welds)	Any size, continuous welding, no cooling
Welds	Any EF fittings	PLASSON only (competitor allowance with App)	Any EF fittings	Any EF fittings
Weld Tip Size	4.0mm Universal	4.0mm Universal	4.0mm Universal	4.0mm Universal
Bluetooth	Υ	Υ	Y	Υ
PLASSON SmartFuse Mode (Automatic)	Υ	Υ	Y	Υ
Manual Input of Welding Time	N	N	Υ	Υ
Welding Voltage	8-48 V	39.5V	8-48V	8-48V
Output Current (Maximum)	75A (54A)	60A (80A)	80A (110)A	90A (105A)
Data recording	Υ	Y with app	Υ	Υ
Multilingual Display Messages	Υ	Υ	Υ	Υ
Error messages in plain text	Υ	Υ	Y	Υ
Adjustable display contrast	Υ	Υ	Y	Υ
Dynamic process supervision	Υ	Υ	Y	Υ
Auto software check	Υ	Υ	Y	Υ
Resistance check	Υ	Υ	Y	Υ
Ramped start	Υ	Υ	Y	Υ
Service Message	After 200 Hours or 12 Months	After 200 Hours or 12 Months	After 200 Hours or 12 Months	After 200 Hours or 12 Months
Barcode reading capability	Y with app	Y with app	Υ	Υ
Fitting and Operator traceability	Y with app	Y with app	Y	Υ
Earth Pin	10A	15A	15A	15A
Active Cooling	N	N	N	Υ

The electrofusion control units made by PF Schweißtechnologie GmbH provide the following features to increase the generator suitability:

- High tolerance for the input voltage
  - 190V to 300V at 230V nominal
  - 90V to 150V at 110V nominal
- High tolerance for the input frequency
  - 40Hz to 70Hz
- Display of current input voltage and frequency.
- Soft-Start for limitation of the generator load.

Despite these characteristics, the used generators must meet the following requirements and recommendations, in order to avoid damage to the electrofusion control unit. This ensures that the internal monitoring functions of the control unit do not interrupt the welding process:

- Suitable for phase-angle control
- 230 V
  - $\cdot$  No-load voltage adjustable between 240 V and 260 V
  - Output current of 18 A on one phase
  - For PolyControl: Better 21 A on one phase
- 110 V
  - $\bullet$  No-load voltage adjustable between 120 V and 130 V
  - Output current of 36 A on one phase
- Stable output voltage and engine RPM even with rapidly changing load
- Synchronous generators with mechanical RPM control preferred
- Voltage peaks must not exceed 800 V



#### **Extension lines**

When using extension cables, it is essential that you also observe the information on the required conductor cross-sections and the maximum length. If you use cable drums, you must unwind them completely.

#### **Control Boxes Cont.** | Características

#### **Monomatic Data USB BT**



#### Attention!

For welding of couplers in with a welding time of 900 s a stable and continuous supply voltage of 230 V is mandatory. When using a generator, it must be set to a no load voltage of between 240 V and 260 V.

The electrofusion control units of type Monomatic, Monomatic (Bluetooth), Monomatic Data USB and Monomatic Data USB (Bluetooth) can only be used together with SmartFuse-capable fittings and couplers. Only couplers that have a welding time of 900 s or below can be welded.

Welding time of the fittings	Recommended generator output power
20 to 600 s	3.2 kW
750 to 900 s	4.5 kW (mechanically controlled) 5.0 kW (electronically controlled)
> 900 s	Not possible to weld
Extension cord	Conductor cross-section
Up to 30 m	3 × 1.5 mm <sup>2</sup>
Up to 50 m	$3 \times 2.5 \text{ mm}^2$ (for the entire length)



#### **Polymatic Plus USB BT**

Variants: All

Usage for dimensions from **20 to 630 mm** without limitation.

When working with dimensions from 630 mm on, longer cool-down times must be provided for because otherwise the device might show the "Device too hot" error message. In this case, it is necessary to let the electrofusion control unit cool down before putting it to use again.

Dimension range of fittings	Recommended generator output power
20 to 160 mm	3.2 kW
180 to 500 mm	4.5 kW (mechanically controlled) 5.0 kW (electronically controlled)
> 500 mm	6.5 kW (mechanically controlled) 7.5 kW (electronically controlled)
Extension cord	Conductor cross-section
Up to 30 m	3 × 1.5 mm <sup>2</sup>
Up to 50 m	$3 \times 2.5 \text{ mm}^2$ (for the entire length)





#### **Control Boxes Cont.** | Características

#### **PolyControl Plus V2.0 BT**

Variants: All

Suitable without restriction for all coupler dimensions resp. PKS-systems that have a maximum continuous current consumption of **up to 85 A.** 



#### Fan failure!

If the fan on the back side of the electrofusion control unit is not running, the dimension range is reduced to the following sizes: up to 250 mm without limit.280-400 mm with cool down phases.

You should not use the controller without a running fan for dimensions larger than 400 mm to avoid damaging the device.

Dimension range of fittings	Recommended generator output power
20 to 160 mm	3.2 kW
180 to 500 mm	4.5 kW (mechanically controlled) 5.0 kW (electronically controlled)
> 500 mm	6.5 kW (mechanically controlled) 7.5 kW (electronically controlled)
Extension cord	Conductor cross-section
Up to 30 m	3 × 2.5 mm <sup>2</sup>
Up to 50 m	$3 \times 4.0 \text{ mm}^2$ (for the entire length)



#### PolyCode USB BT

Variants: All



#### Attention!

For welding of couplers in 180 mm a stable and continuous supply voltage of 230 V is mandatory. When using a generator, it must be set to a no load voltage of between 240 V and 260 V.

Dimension of coupler	Requirements
020-125 mm	Usable without restrictions.
125-160 mm	Longer cool-down times must be provided for because otherwise the device might show the "Device too hot" error message. In this case, it is necessary to let the electrofusion control unit cool down before putting it to use again.
180 mm (SmartFuse)	Only couplers that have a welding time of 400 s or below can be welded.
180 mm (Barcode)	Only couplers that have a resistance of >0.6 $\Omega$ can be welded.
> 180 mm	Couplers >180 mm cannot be welded.

Before processing fittings in this dimension range, you have to check that the welding current demand of the fitting does not continuously exceed the output current of the device and that the maximum output current is not exceeded.

Dimension range of fittings	Recommended generator output power
20 to 75 mm	2 kW
90 to 160/180 mm	4 kW
Extension cord	Conductor cross-section
Up to 50 m	3 × 1.5 mm <sup>2</sup>



## Electrofusion Control Boxes & Accessories | Accesorios para

## controladores Electrofusión

		Code
POLYCODE	3m Fixed lead	29143.0308S324
Monomatic	5m Lead	29143.0307.000
Polymatic plus USB	5M Lead	29143.0307.103
PolyControl Plus V2	5M Lead	29143.F0318V112



Welding Cables For Monomatic Or Digimatic Universal	Code
5M Detachable Lead with universal terminals	29142.0610.032
10M Detachable Lead with universal terminals	29142.0611.005



Welding Cables For Polymatic Plus Usb With Universal (Reading Pen Sold Separately)	Code
5M Detachable Lead with 4.0 mm terminals	29142.0610.014
10M Detachable Lead with 4.0 mm terminals	29142.0611.016/1

Smartfuse Adaptors - 29142.0200.006





Reading Pens	Code
Reading Pen 2DL	29142.0100.001
Barcode Scanner Touch ID	29142.0120.004
Barcode Scanner Touch ID for PolyCode	29142.0120.003

Transport Case	Code
Transport Case (Monomatic/ Digimatic/ Polymatic Plus)	29141.2800.005

Ruling And Marking	Code
Magnetic Circular Pipe Ruler	29144.4402.001
Pi-Meter 20-700mm with Vernier 0.1mm	29145.5003.001
Pi-Meter 20-1200mm with Vernier 0.1mm	29145.5003.000

Marking Pens	Code
Marking pens broad white	29145.3100.019











## **Pipe Cutting** | Cortadores de tuberías

Secateur Pipe Cutter	Code
Pipe Cutter up to 63mm (Single Hand)	29145.3000.007
Pipe Cutter Spare Blade for 63mm (Single Hand)	29145.3000.008
Pipe Cutter up to 63mm (Two Hand Use)	29145.3000.001

Rotational Pipe Cutter (S-Type)	Code
Rotational Pipe Cutter - 20 - 75mm	29145.3001.004
Rotational Pipe Cutter Spare Blade 20-75mm	29145.3001.005
Rotational Pipe Cutter 50 - 140mm	29145.3001.001
Rotational Pipe Cutter 90 - 160mm	29145.3001.002
Spare Blade 140 / 160mm	29145.3001.003

Rotational Pipe Cutter	Code
Rotational Pipe Cutter 32-125mm	29144.4400.006
Rotational Pipe Cutter 90-315mm	29144.4400.005
Rotational Pipe Cutter 63-225m	29144.4400.004

Rotary Circular Saws 230 V	Code
250-500mm (Max. Cutting Depth 65mm)	29144.4401.002
500-1200mm (Max. Cutting Depth 85mm)	29144.4401.001
180-400 mm (Max Cutting Denth 38mm)	29144 4401 005











## Pipe Peeling | Rascadores de tuberías

Hand Scraper	Code
Hand Scraper - Small 1.1/2"	29145.3002.001
Blades for Small Hand Scraper (2)	29145.3002.002
Hand Scraper - Large 2.1/2"	29145.3002.003
Blades for Large Hand Scraper (2)	29145.3002.004



Rotational Peeling Tool Peeling for Saddle and Coupler Installation	Code
Rotational Peeling Tool 16-40mm	29144.4200.000/1
Rotational Peeling Tool 20-63mm	29144.4200.001
Rotational Peeling Tool 20-125mm	29144.4200.031
Rotational Peeling Tool 90-315mm	29144.4200.033
Rotational Peeling Tool 63-225mm	29144.4200.032





U-Peeler Peeling for Saddle and Coupler Installation	Code
U-Peeler 63mm	29144.4800.063
U-Peeler 75mm	29144.4800.075
U-Peeler 90mm	29144.4800.090
U-Peeler 110mm	29144.4800.110
U-Peeler 125mm	29144.4800.125
U-Peeler 140mm	29144.4800.140
U-Peeler 160mm	29144.4800.160
U-Peeler 180mm	29144.4800.180
U-Peeler 200mm	29144.4800.200
U-Peeler 225mm	29144.4800.225





Pipe End Peeler Tool	Code
Pipe End Scraper Tool 63-200mm	29144.4200.015
Pipe End Scraper Tool 90-315mm	29144.4200.027
Pipe End Scraper Tool 180-400mm	29144.4200.016





Mechanical Rotational End Peeler Tool Battery Powered	Code
PLASSON Scraper Tool For Pipe Ends25-75mm Incl. Cordless Drill BOSCH in Plastic Suitcase	29144.4200S101 <b></b>







Chain Peelers Peeling for Saddle and Coupler Installation	Code
Chain Peeler 110-400mm	29144.4200.013
Chain Peeler 250-450mm	29144.4200.007
Chain Peeler 250-800mm	29144.4200.009
Extension 900-1000mm for Rotational	29144.4200.010
Chain Peeler 400-800mm 230 V	29144.4200.036
Extension 900-1000mm for Electrical Chain Peeler	29144.4200.038
Chain Peeler 800-1200mm 230 V	29144.4200.037
Extension 1400-1600mm for Electrical Chain Peeler	29144.4200.039









Powered Scrapers	Code
Electrical Saddle Scraper (110V)	29144.4200.025
Electrical Saddle Scraper (230V)	29144.4200.024
Electrical Saddle Scraper Cordless (230V)	29144.4200.026







# **Battery Powered Chain Peeler**

- ✓ Reduce pipe peeling time by almost 75%
- ✓ A new battery powered solution for the fast, more efficient and reliable preparation of large bore PE pipe for electrofusion welding.
- ✓ For use on 400-800mm pipe, with an optional extension kit to 1000mm, the PLASSON replaces hand powered tools to remove the oxidised and contaminated outer layer on PE pipe by peeling a consistent 0.2-0.3mm layer from the pipe surface. A version for pipe 800-1200mm is also available. It can be extended to 1600 mm by the optional extension kit.
- ✓ The chain peeler is designed to work with challenges of ovality, flatness and varying pipe wall thickness, resulting in very large reductions in coupler handling times.
- ✓ Supplied with two quick charge batteries.



## Rerounding Tools | Redondeadores | Two required - one rounding tool for each side of fitting.

Rerounding Clamp 32-63mm	Code
32-40mm	29144.4602.006
50-63mm	29144.4602.007

Rerounding Clamp 63-400mm	Code
63-180mm	29144.4602.005
110-250mm	29144.4602.003
180-315mm	29144.4602.004
250-400mm	29144.4602.009

Rounding Pliers	Code
32-40mm	29144.4602.016
50-63mm	29144.4602.015

Rerounding Rings 63-250mm	Code
63mm	29145.3006.063
75mm	29145.3006.075
90mm	29145.3006.090
110mm	29145.3006.110
125mm	29145.3006.125
140mm	29145.3006.140
160mm	29145.3006.160
180mm	29145.3006.180
200mm	29145.3006.200
225mm	29145.3006.225
250mm	29145.3006.251

Hydraulic Rounding Shell   315-400mm	Code
Hydraulic Jack (315-400)	29145.3008.013
Rounding Shell 315mm (without jack)	29145.3008.001
Rounding Shell 355mm (without jack)	29145.3008.002
Rounding Shell 400mm (without jack)	29145 3008 003

Hydraulic Rounding Shell   450-630mm	Code
Hydraulic Jack (450-630)	29145.3008.014
Rounding Shell 450mm (without jack)	29145.3008.004
Rounding Shell 500mm (without jack)	29145.3008.005
Rounding Shell 560mm (without jack)	29145.3008.006
Rounding Shell 630mm (without jack)	29145.3008.007

	Hydraulic Rounding Shell   710-900mm	Code
	Hydraulic Jack (710-900)	29145.3008.015
	Rounding Shell 710mm (without jack)	29145.3008.008
	Rounding Shell 800mm (without jack)	29145.3008.009
	Rounding Shell 900mm (without jack)	29145.3008.010

Hydraulic Strap Rounder	Code
450-710mm	29144.4602.017
Extension 800-1200mm	29144.4602.018
450-1200mm	29144 4602 019

<sup>\*</sup> Hydraulic Tool. Use with PE pipes 450-800mm (Max. SDR 11)

Mechanical Rounding Tool   450-800mm	Code
450-560mm	29144.4602.013
630-710mm	29144.4602.014

















Mechanical Rerounding Tool 450-800mm



### **Rerounding Tools Cont.**

Rerounding Shell 63-225mm	Code
Used to round pipe after squeezing	
63mm	29145.3005.063
75mm	29145.3005.075
90mm	29145.3005.090
110mm	29145.3005.110
125mm	29145.3005.125
140mm	29145.3005.140
160mm	29145.3005.160
180mm	29145.3005.180
200mm	29145.3005.200
225mm	29145.3005.225





## **Squeeze Off Tools** | Prensas / Obturadores

Manual Squeeze Off Tool For Gas Pipes	Code	
<b>16–32mm</b> (wall 3mm) nad 40mm SDR11	29144.4100.013	
Manual Squeeze Off Tool	Code	
<b>20-63mm</b> Suits SDR11 16/20,25,32,40,50,63mm & SDR17 63mm Squeeze off is affected by turning the handle in a clockwise direction.	29144.4100.010	
Hedraulic Squeeze Off Tool	Code	G <sub>T</sub> *
<b>63-90mm</b> Suits 63-200mm SDR 11 & 17. Sizes: 63,75,90mm. Hydraulic operation. Metric limit plates set at 1.6t. Safety stops to prevent creep. Springs return jack to park position after squeeze off. Integral safety valve.	29144.4100.006	
<b>63-180mm</b> Suits 63-180mm SDR 11 & 17.  Sizes: 63,75,90,110,125,160,180mm.  Hydraulic operation. Metric limit plates set at 1.6t.  Safety stops to prevent creep. Springs return jack to park position after squeeze off. Integral safety valve.	29144.4100.005	
<b>63-200mm (Excl. 140mm)</b> Suits 63-200mm SDR 11 & 17 (incl. 2 complete stopper sets). Sizes: 63,75,90,110,125,160,180 and 200mm. Hydraulic operation. Metric limit plates set at 1.6t. Safety stops to prevent creep.	29144.4100.011	ν
75-200mm  Suits 75-200mm SDR 11 & 17.  Sizes:75,90,110,125,160,180 and 200mm.  Hydraulic operation. Metric limit plates set at 1.6t.  Safety stops to prevent creep. Springs return jack to park position after squeeze off. Integral safety valve.  Springs return jack to park position after squeeze off.  Integral safety valve.	29144.4100.007	

## Pipe Cleaning | Limpiadores de tubería

Cleaning Pads	Code
Tangit Detergent, 1 Liter	29145.2000.001
100 cleaning pads with tangit	29145.2000.002

PLASSON Pipewipes ensure surfaces are clean before electrofusion jointing (scraping of pipe surface is still required). 120 sheets per canister.





## **Pipe Clamping** | Sujetadores

Alignment Clamps	Code
<b>Pipe Clamp 16-63mm</b> Adjustable to suit couplers, reducers, 22.5° 45° & 90° elbows and tees. Promotes restraint during the electrofusion process. Infinitely variable grip clamps to suit any combination of sizes, 16-63mm. Quick tightening operation, lightweight & easy to use.	29144.4300.000
Pipe Clamp 32-110mm  Adjustable to suit couplers, reducers, 22.5° 45° & 90° elbows and tees. Promotes restraint during the electrofusion process. Infinitely variable grip clamps to suit any combination of sizes, 32-110mm.  Quick tightening operation, lightweight & easy to use.	29144.4300.001
Pipe Clamp 63-225mm  Adjustable to suit couplers, reducers, 22.5° 45° & 90° elbows and tees. Promotes restraint during the electrofusion process. Infinitely variable grip clamps to suit any combination of sizes, 110-225mm.  Quick tightening operation, lightweight & easy to use.	29144.4300.009

Strap Clamps	Code
Used to prevent movement during the weld process. The PLASSON Strap Clamp, a convenient, flexible system for holding PE pipes steady during the electrofusion process. Does not assist with rerounding. For larger dimensions it is recommended to combine two or more Pipe Clamps (Strap Clamp).	
Strap Clamp 110-560mm 4 pipe clamps, 2 base bars, angled adaptor 22.5°, 45°, 90° & 180°	29144.4300.023
Ball Joint	
Single Ball Joint	29144.4301.001
Double Ball Joint	29144.4301.002
Strap Clamp 250-800mm With 2 fixed clamps, 2 clamps required	29144.4300.021
Strap Clamp 250-800mm Set Included in set: 2 complete clamps each with a pulling clamp, a fixed clamp and pulling shoes for couplers.  Allows you to pull the coupler over the pipe and the opposite pipe into the coupler to complete the insertion.	29144.4300.026
Pipe Support Pipe support to 225mm	29144.4601.003









## **Specialized Installation Tooling For PLASSON Products** | Sujetadores para la instalación de productos PLASSON

Waste Water Clamping & Cutting Tool Set 110  110mm X 45Deg fixed outlet saddle clamp kit.  Mains pipe sizes DN160-DN315 Includes: - Saddle clamp unit - Coupon removal tool.  Drill not included.  Tool for Waste Water Saddle 160  160mm Flexible Outlet Saddle Clamp Kit.	Waste Water Saddle Installation Tools	Code	<b>™ PLASSON</b>
	110mm X 45Deg fixed outlet saddle clamp kit. Mains pipe sizes DN160-DN315 Includes: - Saddle clamp unit - Coupon removal tool.	29144.4703.001	
Main pipe sizes DN225-DN560 Includes:  - Saddle clamp unit  - Core drill kit	160mm Flexible Outlet Saddle Clamp Kit. Main pipe sizes DN225-DN560 Includes: - Saddle clamp unit	29144.4700.001	

Tension belt for Flex Restraint	Code
Flex Restraint installation clamp (160-1200)	29144.4704.002



Clamping Tool For Sensor Adaptor	Code
Clamping Tool For Sensor Adaptor DN110-DN1200	29144.4706K000
Clamping Tool For Sensor Adaptor DN110-DN1200 without strap	29144.4706K001



Sujetadores para la instalación de tomas

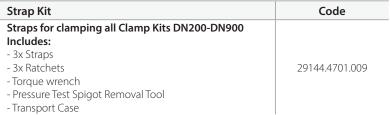
## **Large Bore Saddles Installation Tools** | Sujetadores para la instalación de tomas simples/bridadas de gran diámetro / Ramales PLASSON

#### To install a PLASSON Large Bore Saddle the following are required:

- 1. A Clamp Kit to suit the outlet size of the saddle.
- 2. A Strap Kit for outlet sizes DN200 DN400.

3. A Core Cutter to core the saddle after welding. 4. A Drill/Motor to operate the Core Cutter.

Clamp Kits - Pipes Dn250-Dn900	Code
Saddle outlet DN90 - DN160 - Includes: - Splittable Plates: DN90, 110, 125 & 160 - Pressure Test Spigot Removal Tool - Straps - Rounding Ring - Transport Case	29144.4701.003
Saddle outlet DN200/DN180 - Includes: - Splittable Plate: DN200/DN180 - Rounding Ring - Transport Case - Strap kit required	29144.4701.201
Saddle outlet DN225/DN250 - Includes: - Splittable Plate: DN250 - Rounding Ring - Transport Case - Strap kit required - Rerounding adaptor required for DN225 2012043	29144.4701.251
Saddle outlet DN 315/DN 280 - Includes: - Splittable Plate: DN 315/DN 280 - Transport Case - Strap kit required - Pressing plate	29144.4701.315
Saddle outlet DN 400/DN355 - Includes: - Splittable Plate: DN 400/DN355 - Transport Case - Strap kit required - pressing plate	29144.4701.400
Strap Kit	Code



Rounding Adaptor	Code
DN250 to DN225 Rerounding Adaptor - Use with clamp kit	29141.4701.058

Support Bar	Code
Support Bar for Large Bore Repair Saddle DN250 – DN900 Use in conjunction with DN160 Saddle Outlet Kit	29142.4701.071

Saddle Pressing Tool	Code
Pressing Tool 225mm/SDR17 for lightFit Saddle	29142.4701.066

Saddle Clamping Tool	Code
Clamping Plate 225mm/SDR17 Splitable,	29142.4701.226











### **Large Bore Saddles Installation Tools Cont.**

Core Cutters	Code
Saddle outlet DN90 - DN160 - Includes:  1x 2"  1x DN90 core cutter  1x DN110 core cutter  1x DN125 core cutter  1x DN160 core cutter  1x Centre Drill  1x Drill chuck connector  1x Connector for SDS-Plus  1x Transport Case	29144.4702.003
Saddle outlet DN180, SDR11 DN180 Core Cutter, Borehole 143mm Includes Drill Adaptor and Case	29144.4702.143
S <b>addle outlet DN200, SDR11</b> DN200 Core Cutter, Borehole 159mm Includes Drill Adaptor and Case	29144.4702.159
Saddle outlet DN225, SDR11 DN225 Core Cutter, Borehole 179mm Includes Drill Adaptor and Case	29144.4702.179
Saddle outlet DN250, SDR11 DN250 Core Cutter, Borehole 199mm Includes Drill Adaptor and Case	29144.4702.199
Saddle outlet DN315, SDR11 DN315 Core Cutter, Borehole 251mm Includes Drill Adaptor and Case	29144.4702.251
Saddle outlet DN355, SDR11 DN355 Core Cutter, Borehole 283mm Includes Drill Adaptor and Case	29144.4702.283
Saddle outlet DN400, SDR11 DN400 Core Cutter, Borehole 319mm Includes Drill Adaptor and Case	29144.4702.319



Pressure Test Pump	Code
Pressure test pump with adapter for PLASSON large bore saddles	29144.4701.005



## **Tools for Drilling** | Herramientas para perforación de tomas simples/bridadas de gran diámetro/Ramales PLASSON

Saddles with outlets DN90 – DN225 use a hand operated drill.

Saddles with a DN250 outlet can use either a hand operated drill or a motor mounting clamp and motor.

Saddles with outlets DN315 - DN400 use a motor mounting clamp and motor.

The same motor can be used on all outlets.

Drills - Motor	Code
DN90 - DN250 Outlets. BE75-X3 Quick	29144.4702.999
Saddle Drilling Equipment	Code

Saddle Drilling Equipment

A complete tool consists of: Basic kit, clamping ring and core cutter. So, the user must choose the components he needs when he orders.

Basic Kit	29144.4702.911
Clamping Ring 250mm	29142.4702.030
Clamping Ring 280mm	29142.4702.035
Clamping Ring 315mm	29142.4702.029
Clamping Ring 355mm	29142.4702.034
Clamping Ring 400mm	29142.4702.028
Core cutter 250mm SDR11	29141.4704P199
Core cutter 280mm SDR11	29141.4704P233
Core cutter 315mm SDR11	29141.4704P251
Core cutter 355mm SDR11	29141.4704P283
Core cutter 400mm SDR11	29141.4704P319





### Hot Tapping Tool | Herramientas para tomas en carga de grandes diámetros

Hot Tapping	Code		
Core cutter 250mm	29141.4704P199		
Core cutter 280mm	29141.4704P233		
Core cutter 315mm	29141.4704P251		
Core cutter 355mm	29141.4704P283		
Core cutter 400mm	29141.4704P319		
Hot Tapping Tool ISO Flange DN150 with 230V Motor	29144.4705.001		
Hot Tapping Tool ISO Flange DN150 with 110V Motor	29144.4705.002		
Hot Tapping Tool ISO Flange DN150 with 230V Hydraulic Motor excluding hydraulic pump	29144.4705.H001		
Hydraulic Pump with Gasoline Engine	29142.4705.300		
The tools consists of Motor, Pressure compartment, an Adapter (if necessary) and a core cutter. All components must be ordered seperately:			
PN16 Compartment DN150	29142.4705.001		
PN16 Compartment DN200	29142.4705.006		
PN16 Compartment DN250	29142.4705.002		
PN16 Compartment DN300	29142.4705.007		
PN16 Compartment DN400	29142.4705.004		
Adapter DN150 -> DN100	29142.4705.100		
Adapter DN150 -> DN80	29142.4705.101		










## Hot Tapping Tool for Large Bore Saddles



Contact PLASSON for more information

## **PLASSON**®

# Take good care of your PLASSON control box

It is recommended that control boxes are serviced every 12 months or 200 hours of operation





- Recalibration
- Installation of latest software
- Inspection and testing of all components
- Calibration Certicate

E-mail: sales@plasson.com www.flowsolutions.plasson.com





